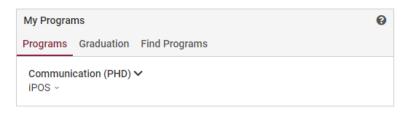


Doctoral Interactive Plan of Study (iPOS) Tips Guide

These tips will help you submit your iPOS! If you have any questions, contact <u>Heather</u> for assistance.

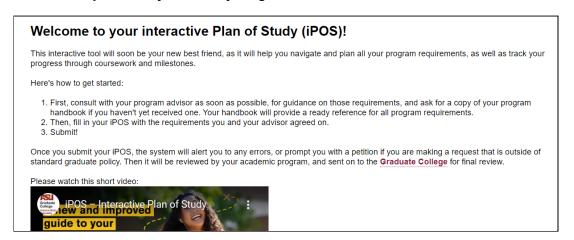
BREAKDOWN OF COURSEWORK The iPOS organizes course requirements into the following sections: "Required Core" = 9 credits; "Electives" = 45 credits (including 30 credits from master's degree); "Other Requirements" = 24 credits (Seminars); "Research" = 6 credits (including 2 credits "Apprenticeship" and 1 credit "Prof. Development Forum"); "Culminating Experience" = 12 credits (Dissertation) [9 cr. + 45 cr. + 24 cr. + 6 cr. + 12 cr. = 96 credits total for PhD degree]

To begin, click on the iPOS link (under "My Programs" on your MyASU page):

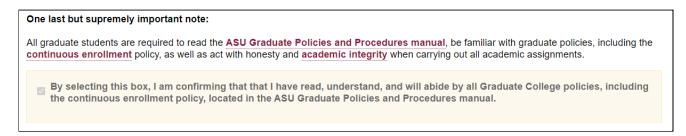


I. Welcome

★Tip: Be sure to always carefully read everything!



Confirm that you have reviewed the required information.



· Click "Save" and select "Next".

II. Degree Requirements

We have only one option in this section (see Sample "A" below).

To qualify for graduation, all requirements must be fulfilled. This program only has one option and has been automatically selected for you to complete. Available degree requirements are determined by your catalog year for your program; your catalog year is 20 __-20 __.

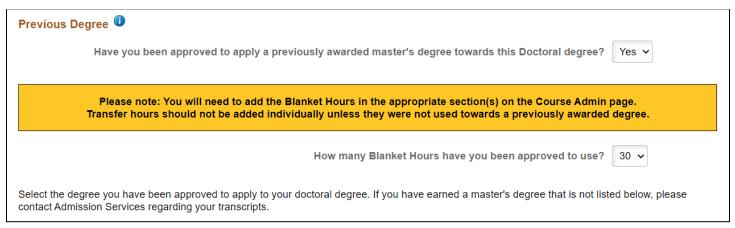
Requirements

96 credit hours, a written comprehensive exam, an oral comprehensive exam, a prospectus and a dissertation

Click "Save" and select "Next".

III. Previous Degree

Students who have completed a master's degree will select "Yes" and "30" (see Sample "B" below).



[Sample "B"]

[Sample "A"]

 If you have already submitted your final master's transcript, your prior degree should be listed in this section.

(If your degree is not listed, contact Heather for assistance).

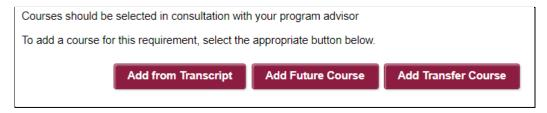
Click "Save" and select "Next".

IV. Course Admin

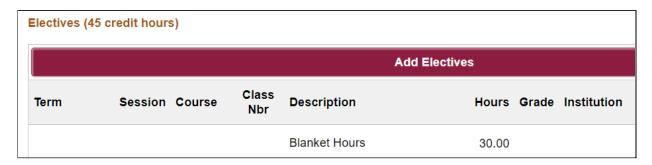
- · Select your Anticipated Graduation Term.
- · Click the maroon buttons to add courses in each section.



Completed (or currently enrolled) courses are easily added from your transcript.



- ★ Tip: future coursework is usually a guess, but don't worry; changes can be made later.
- After listing 9 credits of "core" coursework, remember to add 30 "blanket hours" (from your master's degree).
- Add 15 credits (including 6 cr. that are <u>not</u> in Communication) to complete the (45 credit) "Electives" section.



Add 24 credits of COM 691 special topic seminars to the "Other Requirements" section.



★ <u>Tip:</u> students may choose to include up to three 1-credit COM 692 modules in the "Other Requirements" section (replacing one 3-credit seminar).

Add 6 credits of COM 792 to complete the "Research" section.



- ★ Tip: remember to include COM 792: Apprenticeship (2 cr.) and COM 792: Professional Development Forum (1 cr.).
- Add 12 credits of COM 799 to the "Culminating Experience" section.



- ★ Tip: the 12 credits of COM 799 can be taken all in one semester or split among several semesters.
- Click "Save" and select "Next".

V. Course Summary

Review the summary of your coursework and select "Next".

VI. Staff Advisor

Just ignore that photo of Heather and select "Next" to continue.

VII. Faculty Committee

- ★ Tip: if your committee is incomplete at the moment, list only your chair/co-chairs (members can be added later).
- · Click "Save" and select "Next".



VIII. Summary/Submit

- Be sure to discuss your iPOS coursework with your advisor and obtain approval before submitting.
- · Review the summary and select "Submit".
 - ★ <u>Tip:</u> Once you submit, Heather will review your iPOS. After obtaining signatures of your advisor and the Director of Doctoral Studies via DocuSign, Heather will submit your iPOS to the Graduate College.